
Halcyon hideaway

BLAIR SMITH ARCHITECTURE AND CLARE HILLIER





A playfully edited 1980s house on the Mornington Peninsula is a refined seaside hideaway, inciting occupants to commune with nature and each other.

> Words by Emma-Kate Wilson Photography by Kate Shanasy

Bathed in light and views of lush coastal foliage, Camillo House evokes the landscape that surrounds it, the colour and material palette echoing local hues. Instead of demolishing the original 1980s house, designer Clare Hillier and her partner Sean edited and refined the existing structure, enlisting the help of Blair Smith Architecture to create an escape from the grind of modern life filled with sensory pleasure. "We wanted everything about the space to be distinctive and original, to elicit a visceral and immediate gratification from our guests when they step through our door," says Clare.

Through a process of conversation and collaboration, every room and surface in the house was renovated with a palette of recycled and natural materials. In addition, the trio reconfigured the layout of the house to maximize views, creating new bedrooms, bathrooms and a kitchen.

In the latter, a seamless flow between indoors and outdoors sees spotted gum timber floating boxes push the boundaries of cabinetry design, unhindered by the traditional storage requirements of everyday homes. Similarly, the freestanding island bench offers an anchor point, its legs supporting a curved body and distinctive pink quartzite countertop.

Kept for their wealth of jewel tones, the original 1980s gloss slate tiles were sanded back to a matt finish. "We wanted the kitchen to respond to these colours in a way that was more overt and playful, so that the slate would feel like a fitting backdrop to each built intervention," says Blair.

A short-term rental, Camillo House provides guests with low-fuss luxury - and each bedroom and bathroom has its own personality for quests to discover. The main bedroom is now a place to wake, shower, and fall asleep to the backdrop of the dunes. A unique bedhead doubles as the main ensuite joinery, and quartzite stone left over from the kitchen allows for a feature shower niche.

In the bathroom, Clare's vision called for a softer, pared-back aesthetic with a custom Wood and Water spotted gum bathtub. Travertine tiles flow from the floor up the wall, and an open shower adds to the wet room vibe. The ensuite is based around a lucky Facebook Marketplace find: salvaged Verde Green marble tiles, which have been paired with fine timber joinery.


As Clare shares, "We have made a space that frames the rituals of time away towards deep connection with nature and each other." At one with the vast and wild landscape, Camillo House offers a refined retreat. [®]

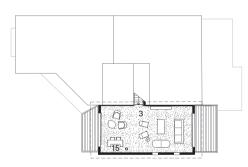
76

01 Pink quartzite left over from the kitchen becomes a distinctive shower niche in the main ensuite.

02 The main bedroom's bedhead doubles as ensuite joinery, complete with marble basin.

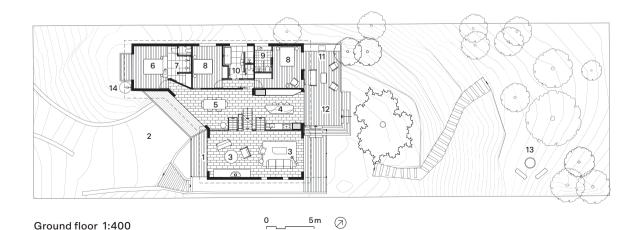
03 Original slate tiles have been resurfaced with a matt finish. providing a fitting backdrop to the new interventions





- 1 Entry
- 2 Driveway 3 Lounge
- 4 Kitchen
- 5 Dining
- 6 Main bedroom
- 8 Bedroom
- 9 Ensuite
- 10 Bathroom
- 11 Barbecue 12 Main deck
- 13 Firepit 14 Outdoor shower
- 15 Bar

First floor 1:400



BLAIR SMITH ARCHITECTURE AND CLARE HILLIER **HOUSES KITCHENS & BATHROOMS ISSUE 18** 77



Bathroom products

Internal walls: Plaster walls in Dulux 'Hog Bristle'; Venetian plaster in Dulux Acratex 'Alpine White'; aluminium trim in Dulux Anotec 'Off White' matt powdercoat; Rezzan travertine wall tile by Gather Co

Flooring: Rezzan travertine tiles by Gather Co

Joinery: Spotted gum timber benchtop

Lighting: Gem spotlight by Luce and Light; Titanium Starlight downlight by Unios; Uno Bubble wall light with custom spotted gum disc by Rob Murray

Tapware and fittings: Milani tapware, Cali double towel rail, Avi pop-up waste, Vaada shower shelf soap dish, Marli bottle trap, Dana shower head and Phili shower arm by ABI Interiors in 'Brushed Copper'

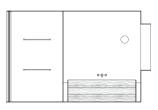
Sanitaryware: Custom spotted gum bath and basin by Wood and Water

Other: Bjorn oval mirror by Middle of Nowhere in 'White'




Bathroom plan 1:100





Bathroom elevation 1:100



78 BLAIR SMITH ARCHITECTURE AND CLARE HILLIER

Ensuite products

Internal walls: Plaster walls in Dulux 'Hog Bristle'; Palatino Ivory Gloss mosaic tiles by Cotto Flooring: Verde Green marble

flooring: Verde Green marble floor tile


Joinery: Spotted gum timber bench; aluminium trim in Dulux Anotec 'Cottage Green' matt powdercoat

Lighting: Titanium Starlight downlight by Unios; Orb wall light from Lights Lights Lights

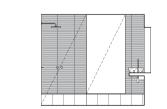
Tapware and fittings: Milani mixers, Cali double towel rail, Vaada shower shelf soap dish, Marli bottle trap, Dana shower head and Phili shower arm by ABI Interiors in 'Brushed Gunmetal' Sanitaryware: Oval basin in honed Verde Tinos marble by Marble

Other: Curvy Verde Alpi marble tray by Il Pietra

Basin Hub



Ensuite plan 1:100



2m 🗇

Ensuite elevations 1:100

04 The bathroom has a softer, pared-back aesthetic with a custom spotted gum basin and bathtub.

05 Travertine floor tiles create cohesion between the zones of the main bathroom.

06 Salvaged Verde Green marble tiles are paired with refined timber joinery in the ensuite.



07 The floating spotted gum boxes push the boundaries of cabinetry design. Artwork: Botond Gagyi.

08 Framing views of lush coastal foliage, the kitchen has been designed to flow breezily between indoors and out.

Kitchen products

Internal walls: Plaster walls in Dulux 'Hog Bristle'; ply ceiling in Grimes and Sons 'Meadens Dust'; timber ceiling beams in 'Old Paling Grey'; timber windows and sliding door in Grimes and Sons 'Coal Face'

Flooring: Original slate tiles; timber stairs in Loba Procolor 'Black'

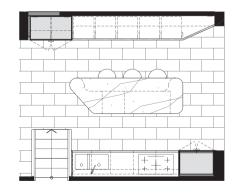
Joinery: Spotted gum timber veneer cabinetry; spotted gum trim and bench legs; Laminex in 'Kalamata'; spotted gum custom handles by Rob Murray;
Cosmopolitan quartzite benchtop;
Ossido benchtop by Laminam from Signorino in 'Bruno'; Ossido splashback by Laminam from Signorino in 'Bruno'; shelf in Dulux Anotec in 'Mid Bronze' matt powdercoat

Lighting: Apex and Titanium Starlight downlights by Unios; Uno wall light with custom disc in Cosmopolitan quartzite

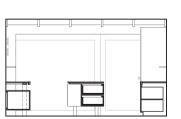
Sinks and tapware: Elysian mixer from ABI Interiors in 'Brushed Gunmetal'; Tech 185U sink by The Sink Warehouse

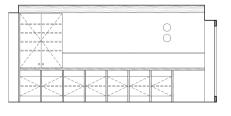
Appliances: Fisher and Paykel integrated refrigerator; Smeg integrated dishwasher and Linea electric ovens; Series 8 induction cooktop by Bosch; AEG ceiling rangehood

Other: Winnie stool by Glid Studio from Huset




Kitchen plan 1:100 0 2m





Kitchen section and elevation 1:100





Main ensuite products

Internal walls: Plaster walls in Dulux 'Hog Bristle'; toilet door in Dulux 'Manor Red'; aluminium trim in Dulux Anotec 'Manor Red' powdercoat; ply ceiling in Grimes and Sons 'Meadens Dust'; timber ceiling beams in 'Old Paling Grey'; Zahri limestone wall tile by Gather Co

Flooring: Zahri limestone floor tile from Gather Co

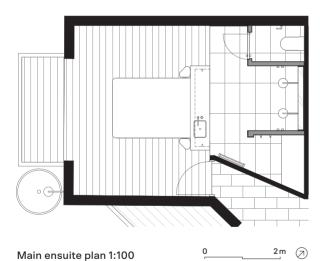
Joinery: Shower niche and shelf in Cosmopolitan quartzite; spotted gum timber veneer vanity; spotted gum timber benchtop

Lighting: Gem spotlight by Luce and Light; Titanium Starlight downlight by Unios

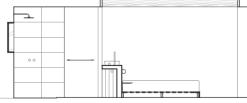
Tapware and fittings: Milani tapware, Cali double towel rail, Dana shower head and Phili shower arm by ABI Interiors in 'Brushed Copper'

Sanitaryware: Rectangular basin in honed Senorita Grigio marble by Marble Basin Hub

09 With its luxurious twin showerheads, the main ensuite encourages visitors to indulge in the "rituals of time away."







Main ensuite elevations 1:100

Camillo House is built on the land of the Bunurong people of the Kulin nation. Location Mornington Peninsula, Vic

Architect

Blair Smith Architecture +61 449 566 740 hello@blairsmith.com.au blairsmith.com.au

Interior designer

Clare Hillier +61 467 228 952 clare@camillohouse.com camillohouse.com Project team Blair Smith, Clare Hillier Builder LUBU Building Group Joinery Oak Kitchens Lighting Lights Lights